

Commission Briefing on Equal Employment Opportunity, Diversity and Small Business

December 18, 2014

Advancing the Field

James C. Corbett Acting Director

Office of Small Business and Civil Rights

Agenda

- Advancing the Field
- Small Business
- Affirmative Employment and Diversity Management
- Office of Investigations
- Region III
- EEO Advisory Committees' Joint Statement

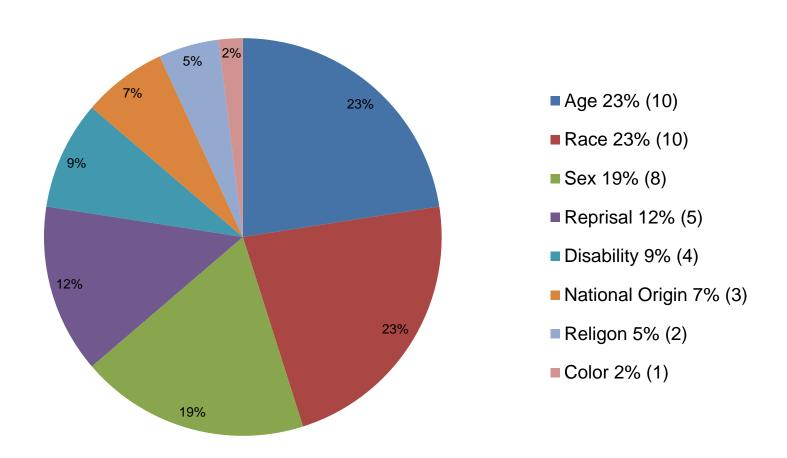
The Office of Small Business and Civil Rights

- Advancing the Field
- Strengthening Programs
- Leveraging Resources

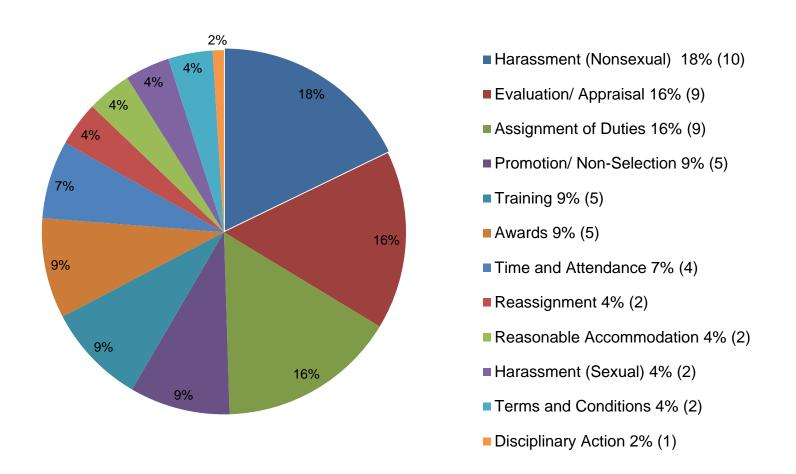
Equal Employment Opportunity Status

- EEO Complaint Trends
- Alternative Dispute Resolution Update
- EEO Counselor Program
- No FEAR Act

EEO Formal Complaints Filed During FY 2014 by Bases



EEO Formal Complaints Filed During FY 2014 by Issues



Working Together to Advance

- Alternative Dispute Resolution Update
- EEO Counselor Program
- No FEAR Act



Outreach & Compliance

- Advances in Programmatic Infrastructure
- Strengthening Alliances and Progress



Small Business

Anthony Briggs Program Manager

Success Through Collaboration

Outreach and Education



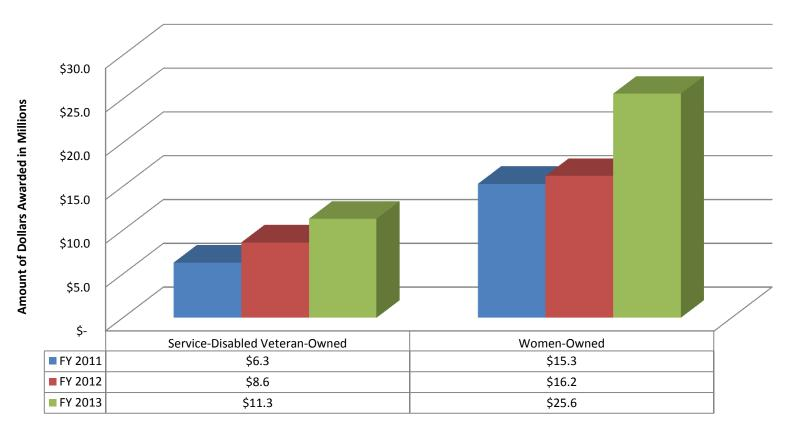






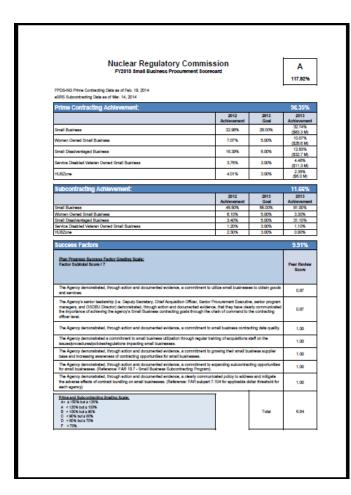
Advancing the Field for Service- Disabled Veterans and Women

Three-Year Trend Analysis of Small Business Contracting
Performance: Dollars Awarded to Service-Disabled Veterans
and Women-Owned Small Businesses



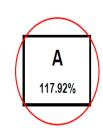
Maintaining a High Level of Achievement

FY2013 SBA Scorecard



Nuclear Regulatory Commission

FY2013 Small Business Procurement Scorecard

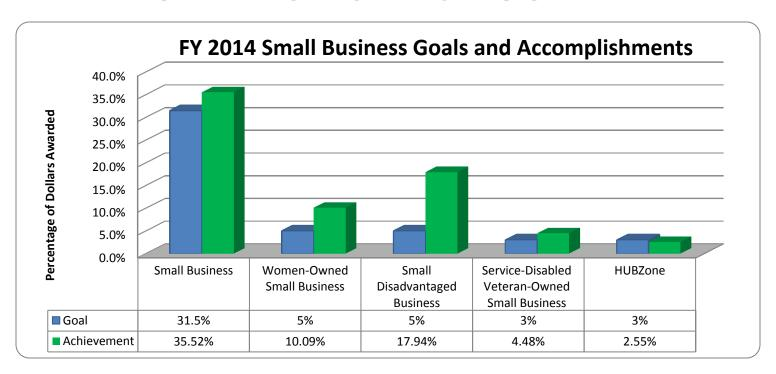


FPDS-NG Prime Contracting Data as of Feb. 19, 2014 eSRS Subcontracting Data as of Mar. 14, 2014

Prime Contracting Achievement:			
	2012 Achievement	2013 Goal	2013 Achievement
Small Business	32.98%	29.00%	32.74% (\$83.3 M)
Women Owned Small Business	7.07%	5.00%	10.07% (\$25.6 M)
Small Disadvantaged Business	16.39%	5.00%	12.83% (\$32.7 M)
Service Disabled Veteran Owned Small Business	3.76%	3.00%	4.46% (\$11.3 M)
HUBZone	4.01%	3.00%	2.35% (\$6.0 M)

Small Business Performance and Planning for Future Success

FY 2014 Performance



FY 2015 Goals and Plan of Action

Affirmative Employment and Diversity Management Program

Anthony Barnes Program Manager

Advancing the Field

NRC Strategic
Plan (2014)

Diversity Management & (2014)

Diversity & Inclusion

Diversity & Inclusion

Comprehensive Diversity Management Plan (2005)

Strategic Plan (2012)

Our Comprehensive Diversity Management Plan (CDMP) (Still A Relevant Program)

- 3 Goals: recruit and hire; develop and advance; and retain
- Success equals agency level increases
- Offices report quarterly activities







Steadfast Support for Diversity and Inclusion

- Workforce Demographics
- Commitment to the New IQ



If you do not intentionally, deliberately and proactively include, you will unintentionally exclude.

-Unknown

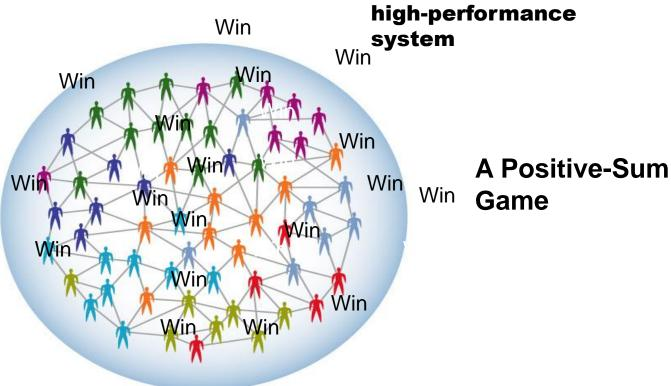
New Inclusion Quotient (IQ) Update

Government-Wide Initiative of OPM

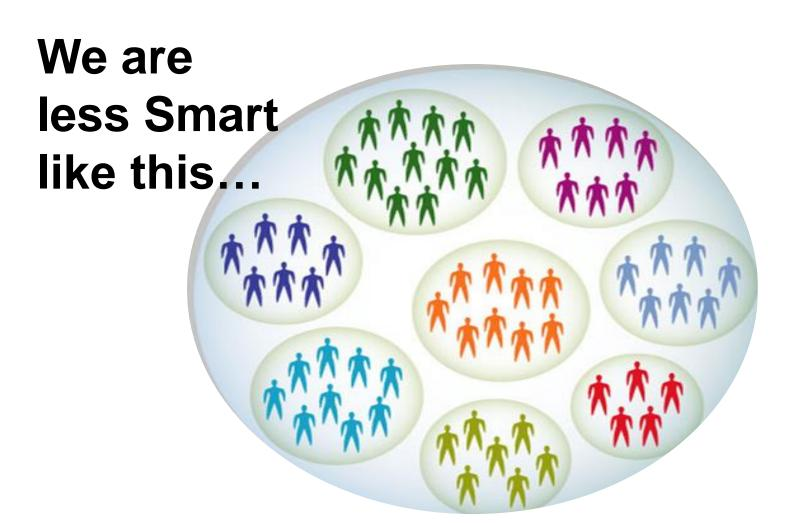
 Uses 20 questions (Behaviors) from the Annual FEVS

 Measures the 5 Habits of Inclusion: Fair, Open, Cooperative, Supportive, Empowerment (FOCSE) We are Smarter like this...

An interactive networked organization



A stable, robust,



A hierarchical segregated

And even A fragile, unstable, low-performance less A Zero-Sum Game **Smart** like this.

Inclusive Intelligence is...

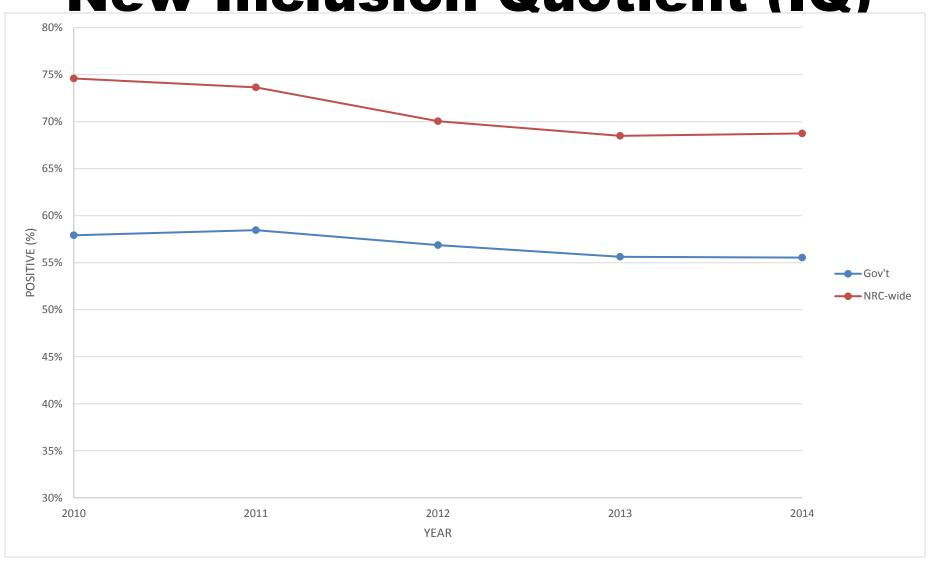
 The intentional, deliberate, and proactive acts that increase work group intelligence by making people feel they "belong" and are "uniquely" valued.

New Inclusion Quotient (IQ)

The New IQ (Inclusion Quotient) Attempts to numerically measure the Inclusiveness of an agency based on the positive responses to 20 specific questions on the Federal Employment Viewpoint Survey (FEVS).

The New IQ	2010	2011	2012	2013	2014
NRC	75	74	70	68	69
Government-wide	58	58	57	56	56

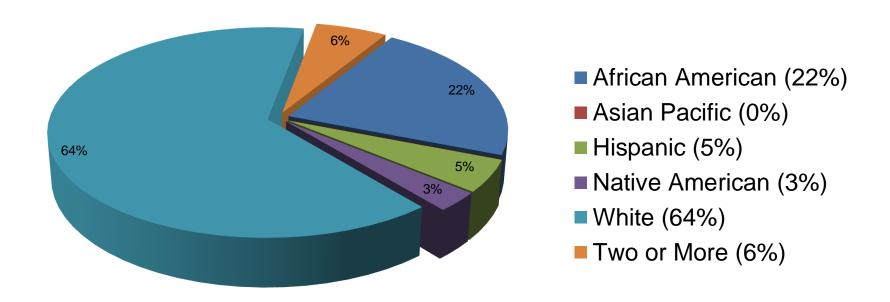
New Inclusion Quotient (IQ)



Equal Employment Opportunity, Diversity and Inclusion

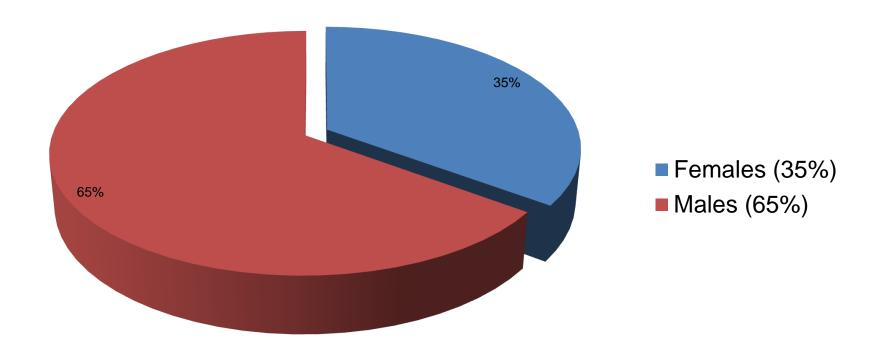
Scott Langan
Deputy Director
The Office of Investigations

Demographic Composition of the OI



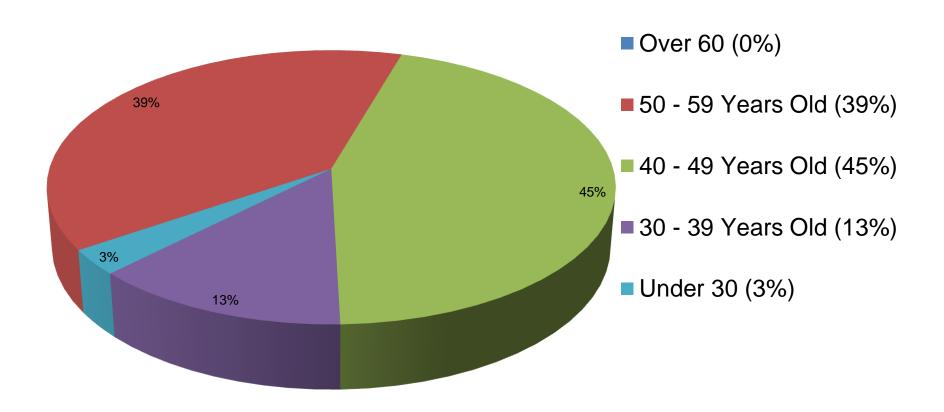
As of July 14, 2014 (source Office of the Chief Human Capital Officer (OCHCO) Dashboard)

Gender Composition in OI



As of July 14, 2014 (source Office of the Chief Human Capital Officer (OCHCO) Dashboard)

Age Composition in OI



As of July 14, 2014 (source Office of the Chief Human Capital Officer (OCHCO) Dashboard)

Diversity and Inclusion at OI

- A. Demonstrated Management Commitment and Program Accountability
- **B.** Awareness of the EEO Program
- C. EEO Training
- **D.** The Special Emphasis Program
- **E.** Mentoring Program

Region III's Focus on Diversity & Inclusion

Cynthia D. Pederson Region III, Regional Administrator

Region III Maintaining our Focus



Staff Ensuring Safety/Security

 High-performing workforce valuing and respecting diversity





We Are A Team

- Open, Collaborative Work Environment
- Morning Meeting
- Leadership Meetings
- Partnership Committee







We Outreach to Our Community

- Public Meetings and Webinars
- Engaging Tribal Communities
- Youth/Community STEM Outreach Activities







Our Diverse Culture

- Diversity Management Advisory Committee
- Special Emphasis Programs
- Culture Improvement Initiatives
- EWRA





Hiring/Promoting Success

- Offers to Minorities and Women
- Offers to Veterans
- University Champions
- Minority Serving Institutions (MSI)
- SBCR's MSI Grant Process





Develop/Staff for the Future

- "K"offee "M"oments
- Temp Promotions/Rotational Assignments/Double Encumbering
- In-house Courses







The Region III Family





"Advancing the Field"